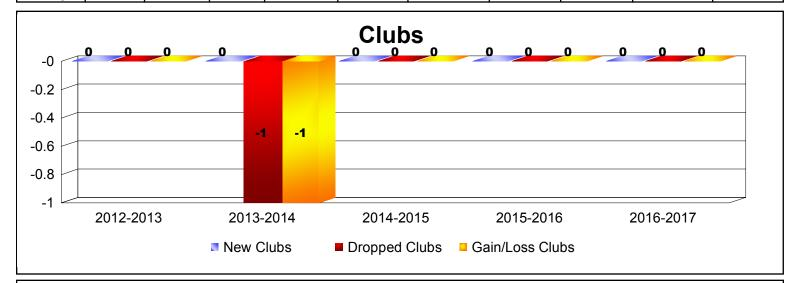
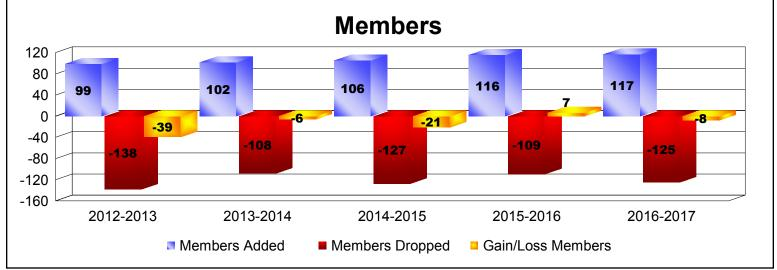
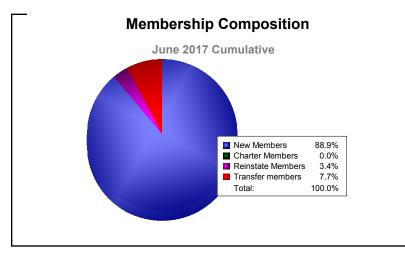
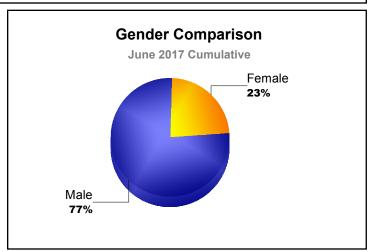
District 103CE As of June 2017 Cumulative

Year	New Clubs	Dropped Clubs	Gain/ Loss Clubs	New Members	Charter Members	Reinstate Members	Transfer Members	Total Member Added	Total Members Dropped	Gain/ Loss Members
2012-2013	0	0	0	95	0	0	4	99	-138	-39
2013-2014	0	-1	-1	92	0	0	10	102	-108	-6
2014-2015	0	0	0	92	0	3	11	106	-127	-21
2015-2016	0	0	0	103	0	5	8	116	-109	7
2016-2017	0	0	0	104	0	4	9	117	-125	-8
Average	0	0	0	97	0	2	8	108	-121	-13









MBR0065 Page 1 of 1 7/21/2017 12:49:19PM